Class 2nd

Quran

Recite and memorize from Surah -al – Nas to Surah -al-Fil.

Chapter : MY senses

Question / Answers

Q1.Which foods do you like to eat?

Ans. I like to eat fruits because they are sweet in taste .

Q2.What are the sounds that you hear going to school in the morning?

Ans. I hear birds chirping , vehicle sounds , children laughing etc while going to school in the morning

Match the following :

1.Nose.	3.See
2.Tongue.	2.Taste
3.Eyes.	5. Touch
4.Ears.	1.Smell
5.Skin.	4.Hear

Activity time:

Sweet	Salty.	Sour
Chocolate.	Butter	lemon
Biscuit	Biryani.	Vinegar
Apple.	Aloo paratha.	Grapes
Cake.	Sauce.	Orange

Hard	Soft	Smooth
Rock.	Teddy bear.	Paper
Screw.	Cotton	Brush

ناری لین الل ای اسلول زاده المأت شرع الم موأزن کعبن جمبن ا- لنوى لفظ 0 محت - اؤرزو 2 محت من - اؤرزو (3) كوج - راتك بيت () متوأزن - لوادُن دول. () h.m. - inge Be) 2- 5010 ولغ س، فرسم کوسم سزی تھے گھنٹے سن ؟ 5 - بارمن نے تقول -ش - بار کی کیا اوس کمسومن ؟ 5 820 -- برمین کیا گھیدو دکارس ، ú دال بن ترفع-2 جواب لیکھو۔ بیچہ سبزی شی کر کھیواں تھورتھو منہ 3 ú لنگھو نہیں بند ناد۔

ج مایش یکی نیز منٹر. س ور سان بیج متوازن کمیں جن وز رتن بند ناو لتلهو _ ج لاؤل، دود، ذامن دود، زامن، سبری، مان کوکر نہ مبو۔ ش. کمبن کسی ایچ از و زاین ، ج کھیں گڑھ تھیں پانی زریں ۔ ش بازری جیس ، جیس نے جاکلیں کیا چ 5 000 ى بازرى بىلى، جۇسى بى جاكلىش يى تى فر ونان -س 4,5 ن 6 کر یانی کنا بر یسی -ی ک بر یانی کنا بر یسی

artho the set RI MAN LANA Faller Fride Fride Fride Fride a all start in the bas F Andex Date:-Day:-Topic:- STA ZJEE and (Brat Subaha K) desson NO:-19.

BOE - BUDDHO hiding - ARII Subaha Subaha chiduja Na kya Subaha Pilite Pilitan Aga ANOZ Lagayee स्टिह स्टिटिया ने ची-र्च Subaha Subaha chiduja Na chi ch अविजि लगाई। ni toi hi Awaz Lagaii. वया बेला ? Kya Bola. 82. Kowa आ जोलारब्संग तुरहार में Kowa Bola Sang Tumhara Mai 5 1 11 Bi de स्वरे - स्वरे पापा क्या खोले N3. Envora Sanara Papa Kya Bola स्यया बड़ा का कहना Bodo ka Kahna Manoo. Sada

elle carata Q4. AB ZAAZ JATAN AZI AIMAN Bada Sawara Mani Kya Bole. As. " अपने जैसा सहको जाना ।" Apra Jasa Sabko Janoo. 85. सन ने वया उनावाज लगाई? Han Na Kya Awaz Lagenjee. इन्टपट उनालस होड़ो झाई। As. Jatpat Alas Chodo Bhai. AND A RILLES MALLES MALLES MALLES 113 KEIMIS TONE W. mig mailinger prod philip 1 and 1 Value 1 MARTA STRACT 19-24-ANY INSTRACTORING

elaneauxe. i Cura TOTAL TOTAL ATO MER MISHU THE AN THE Index. pla. NY LONG Date :-Sall Marshall !-ड लगास "ANOO Paad Lagayaa) Lesson No: - 10. N (al Va NON 10 FOF Sano NUM houst / (ist [(a) NY (PA) 江山从 work. Same In 146 N

elandiaka. D Page बारीचे में किस- किसके पेड Ri Bagicha Ma kis kiska Paad AJAI II AJA, 3-11, MAR Bagicha Ma Nim Aaam Na Ans. के येड थे। ka Paad Tha. पेड - पौद्यों से हमें नया 2. Paad Poodo Sa Hama Kya Ky मलता हे ? Nilta haa रेड़ - पौद्यों से हमें फल, लक Paad Pooclo Sa Hama Faal Lako शुद्ध हवा मिलती है shudh Alawa Milte haa के पेंड के बारे Nem ha Paad ha Bara Ma. Batanoo

elassmate Pane ड़ लड़ा होता है। Paad Bada Hota haa. a Veer 5 त गुणका t Gunkavi laa. 4 leer कर्सका दिप Kiski Mado Na Q P 121 agarya ooda aka 1000 -50 Mali

CINSS - Late and 2 nd &I what is your name ? Br where do you live ? Ration old are you ? BY When is your birthday > Os How many siblings you have? Rewhat is your fathers name? 82 What is your Mother's name? On How old are you? 89 What is The name of your School? Que what is the name of your principal? O" what is your favourite Loy? on what is your hobby? Q D What is your favourité colour? Q14 What is your javourite food? OK What is the name of your country? OK What is the name of your state? OK What is the name of your state? Of who is your best priend? Q18 Who is your favourite Teacher? Q19 what is your aim ?, what is the occupation of your father



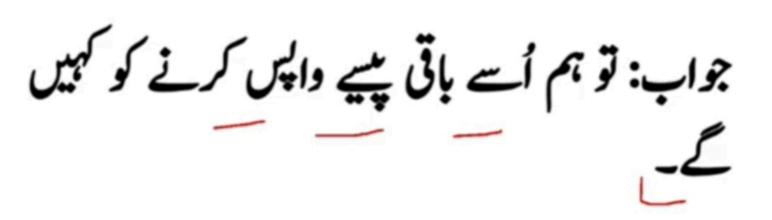
جواب: انشاء کے والدین اسکول میں اساتذہ کے ساتھ میٹنگ کے لئے آئے تھے۔ سوال 2: اُستاد نے انشاء کو کتنے روپے جمع کرنے کے لیے کہا جواب: استاد نے انشاء کو دس، پچاس، پچپس اور يندره روي جمع كرنے كو كہا۔

ساتھ میٹنگ کے لئے آئے تھے۔ سوال 2: اُستاد نے انشاء کو کتنے روپے جمع کرنے کے لیے کہا؟ جواب: استاد نے انشاء کو دس، پچاس، پچپس اور پندرہ روپے جمع کرنے کو کہا۔ سوال 3: انشاء نے جسم کے کس حصے پر گننا شروع کیا ؟

4. (7.

سوال 3: انشاء نے جسم کے کس حصے پر گننا شروع کیا ؟ جواب: انشاء نے اپنے ہاتھوں کی انگلیوں پر گننا شروع کیا۔

سوال 4: کیا آپ کابی کی قیمت دیکھ کر بتا سکتے ہیں؟ جواب: بی ہاں ہم کابی کی قیت دیکھ کر بتا کتے ہیں۔ سوال 5: اگر ڈکاندار آپ سے قیمت سے زیادہ پیبہ وصول کرتا ہے تو آپ کیا کریں گے؟



میں کسی بھی عنوان ... پر کٹی جملے لکھ سکتی ہوں۔ ☆ إنشاء نے ہاتھوں کی ابکلیوں .. پر گنا شروع کیا۔ کایی کی قیمت ... پچاین روپے ہے۔ ☆

۵. یچ دیے ہوئے لفظوں کے حروف کی تعداداُ س کے سامنے کھ تعداد الفاظ _ تىن تىن کام ينبل چار چار : کایی

لال۔ توت۔ باب۔ وغيرہ آپ بھی پھا پے الفاظ کھیے جودونوں اطراف سے پڑھے جائیں ☆ ساس <u>⇔_ئان</u> 년 ☆ داماد ☆

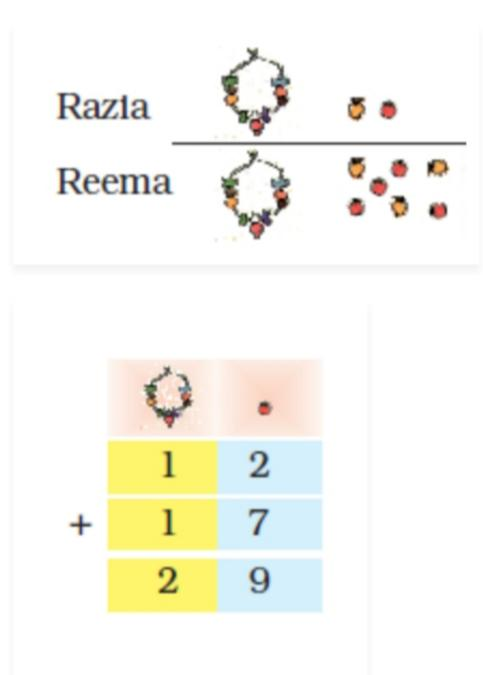
Now you may find how many necklaces and loose beads the other children take.

	Beads	Necklace of 10 beads	Loose beads
Razia	12	Q.	0.0
Reema	17		
Aarif	24		
Sonu	35		
Simar	31		

	Beads	Necklace of 10 beads	Loose beads	
Razia	12	\bigcirc	9 9	
Reema	17	\bigcirc	9 9 9 9 9 9 9	
Aarif	24			
Sonu	35	OOO		
Simar	31	$\bigcirc \bigcirc \bigcirc \bigcirc$	9	

How many beads are taken by Razia and Reema together?

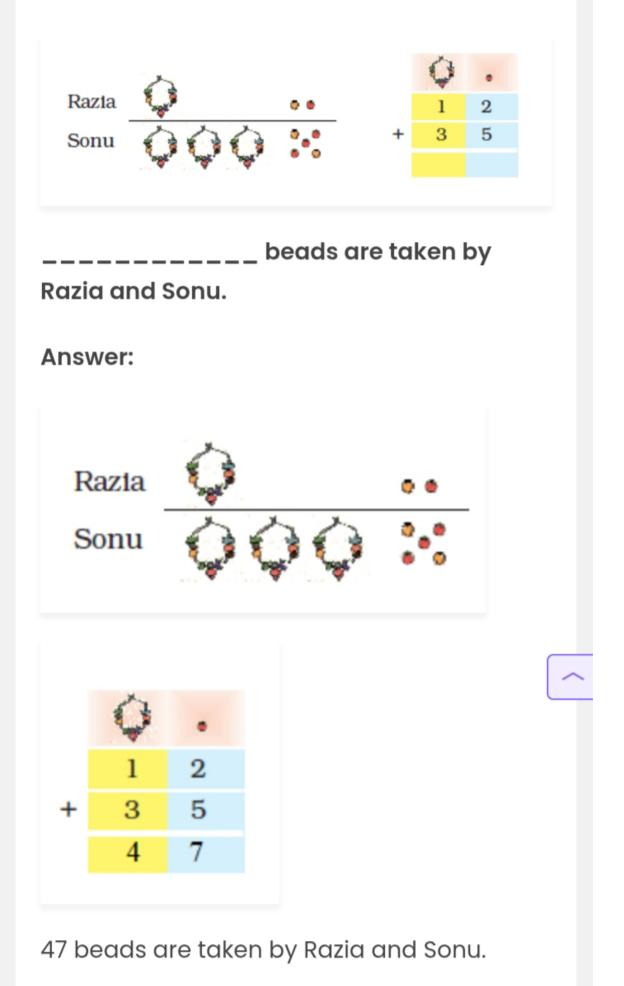
Answer:

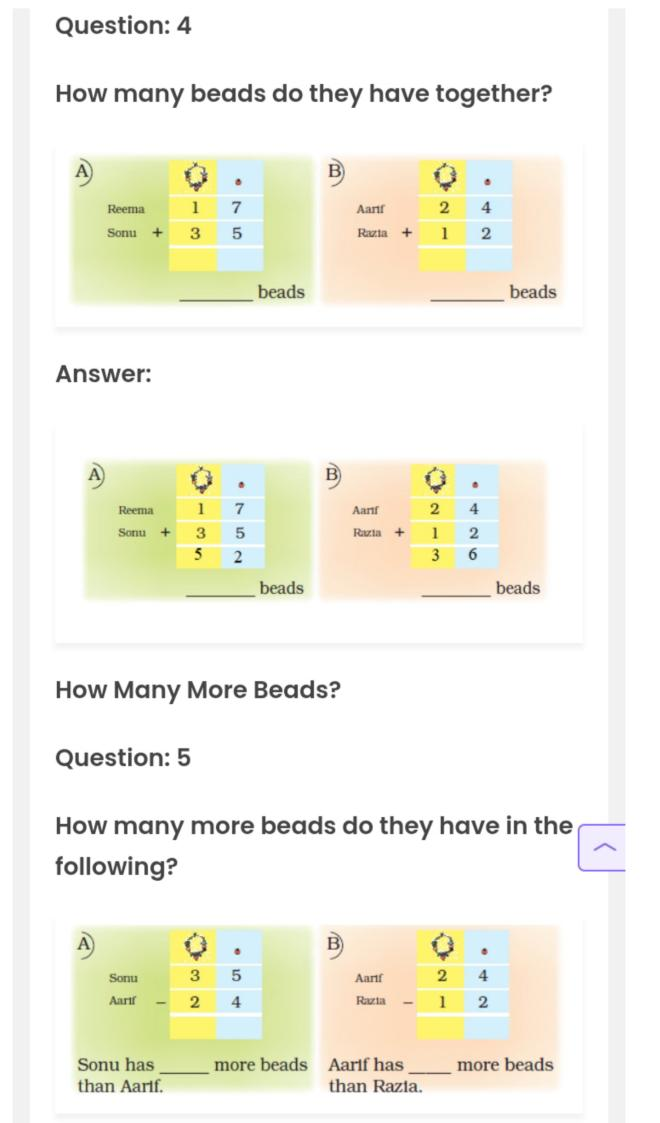


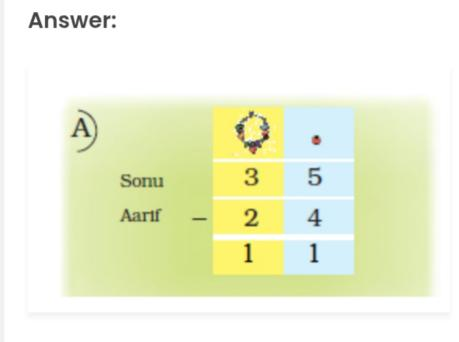
Razia and Reema have taken 29 beads together.

^

How many beads are taken by Razia and Sonu?







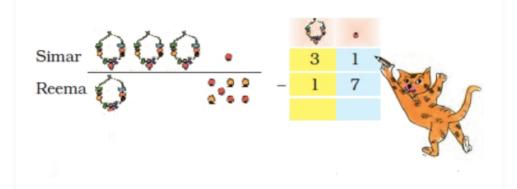
Sonu has 11 more beads than Aarif.

B	Q		
Aartf	2	4	
Razia —	1	2	
	1	2	

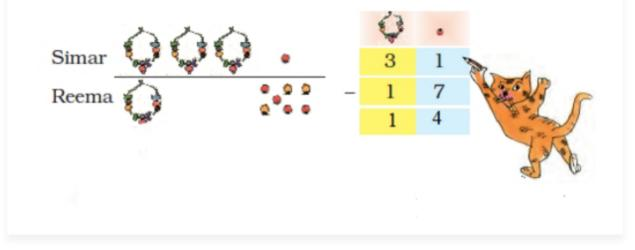
Aarif has 12 more beads than Razia.

Question: 6

C) How many more beads does Simar have than Reema?



Answer:

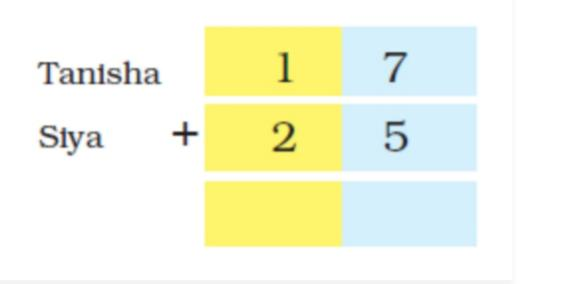


Simar has 14 more beads than Reema.

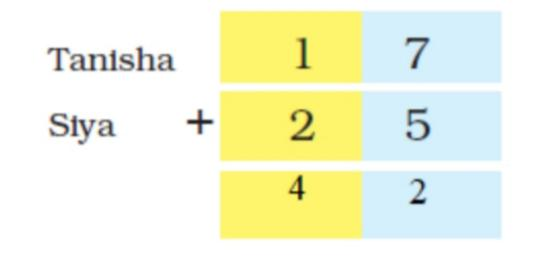
Practice Time: Also, do it in your mind

Question: 7

Tanisha has 17 pencils. Siya has 25 pencils. How many pencils are there in all?



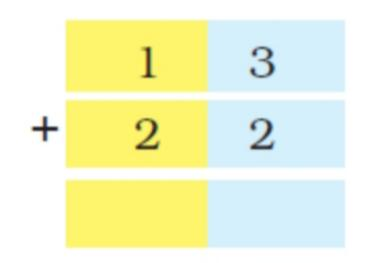
Answer:

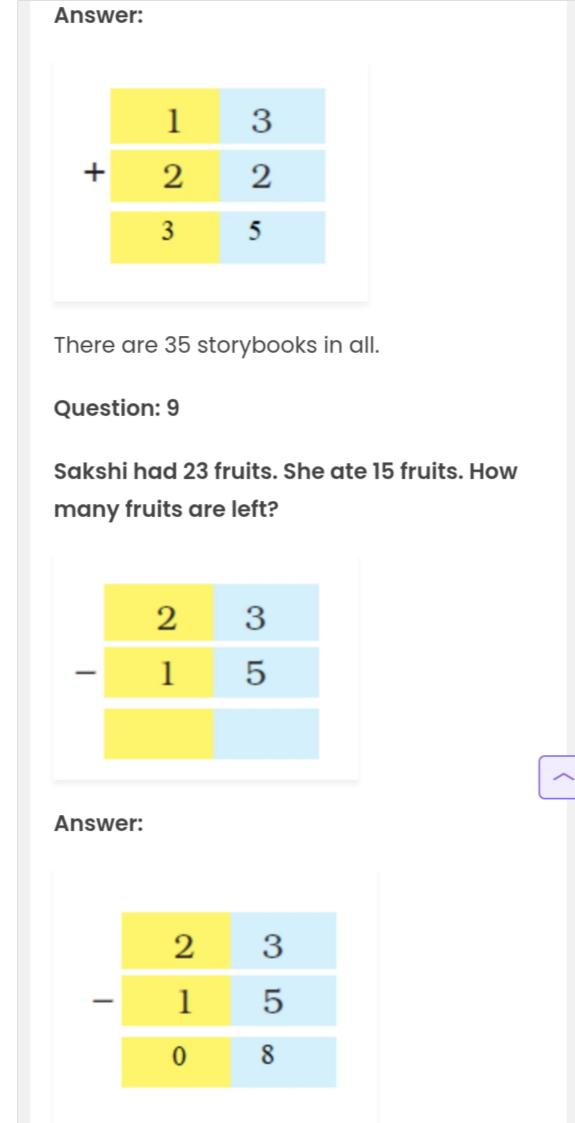


There are 42 pencils in all.

Question: 8

In Muneeza's class, there are 13 English storybooks and 22 Hindi storybooks. How many storybooks are there in all?

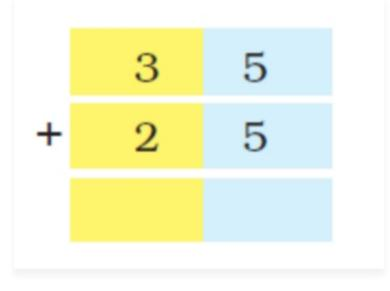




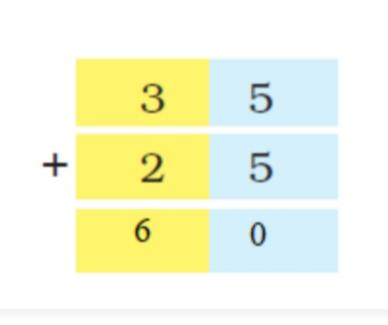
8 fruits are left.

Question: 10

Daljeet has 35 marbles. Arvind has 25 marbles. How many marbles do they have in all?

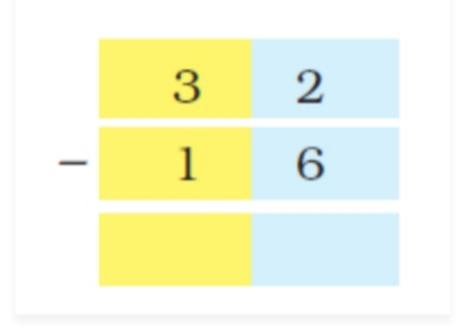


Answer:

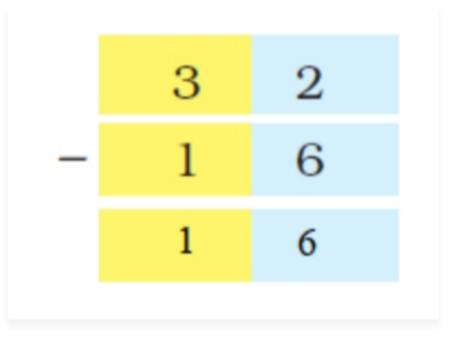


There are 60 marbles.


Nisha has 32 bangles. Sukhi has 16 bangles. How many more bangles does Nisha have?

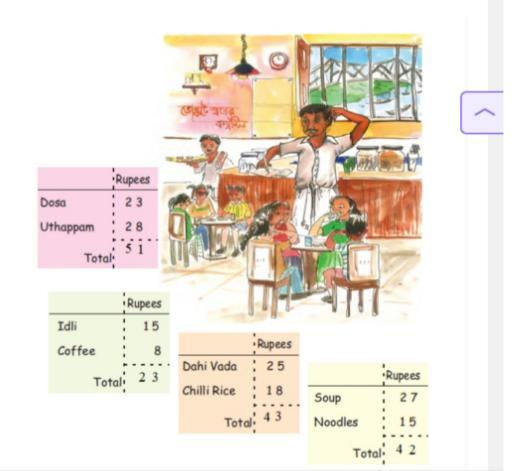


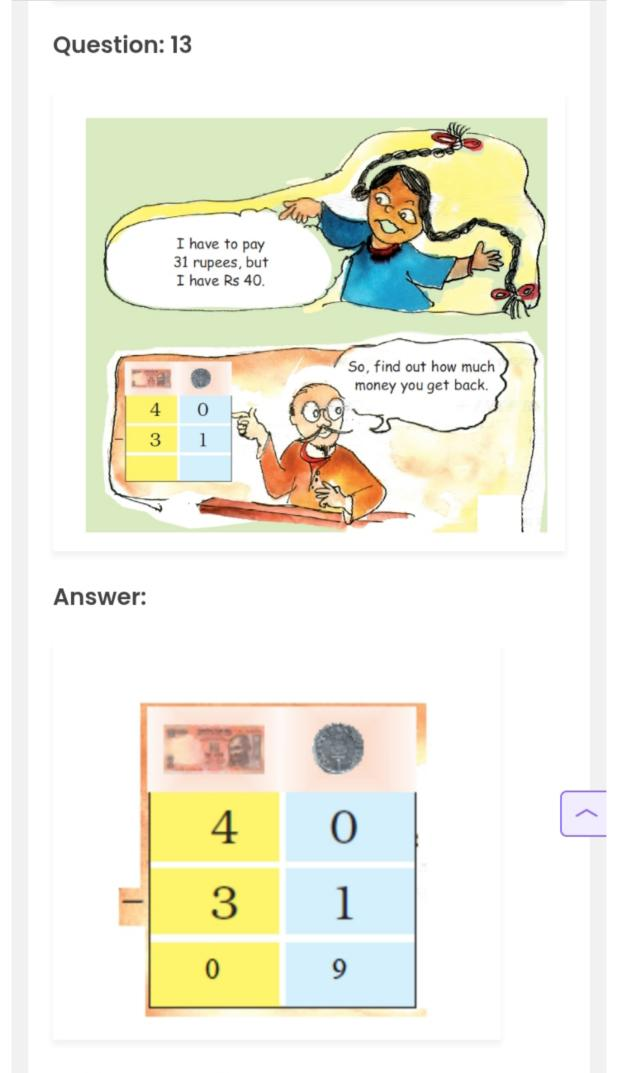
Answer:



Nisha has 16 bangles.





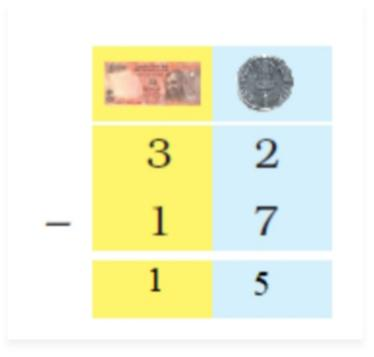


I will get back 9 rupees.

Shekhar has 32 rupees. He bought a ball for 17 rupees. How much money is left with him?

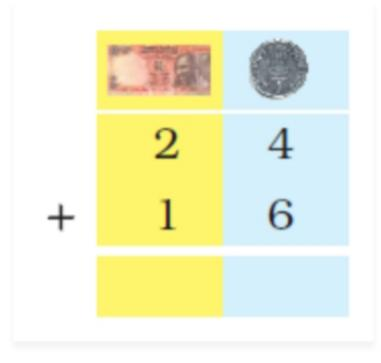


Answer:

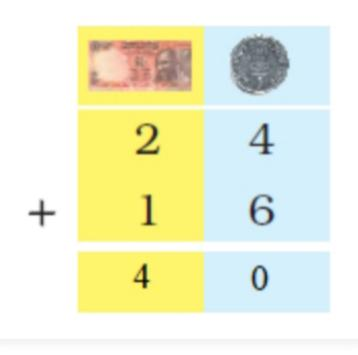


15 rupees are left with Shekhar.

Soni bought biscuits for 24 rupees and a packet of chips for 16 rupees. How much money will she pay?

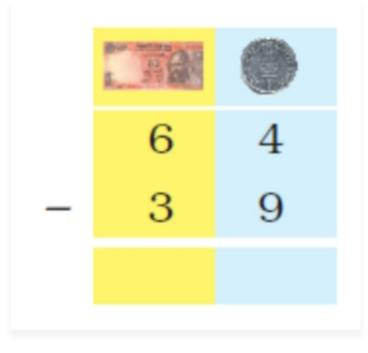


Answer:

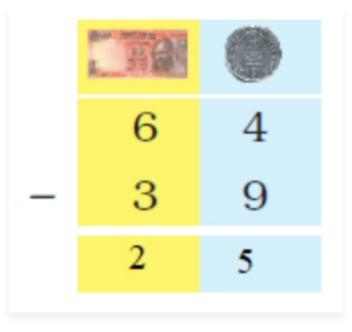


Soni pays 40 rupees.

Fantoosh had 64 rupees. He spent 39 rupees at the fair. How much money is left with him?



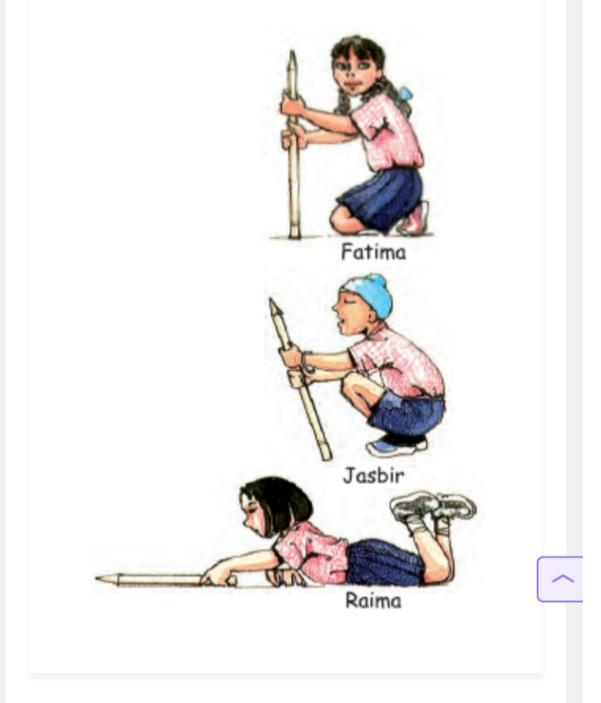
Answer:



25 rupees are left with Fantoosh.

Chapter 11 Lines and Lines

Whose Line is It?





Fatima keeps her stump in a standing position.

Jasbir keeps his stump in a slanting position.

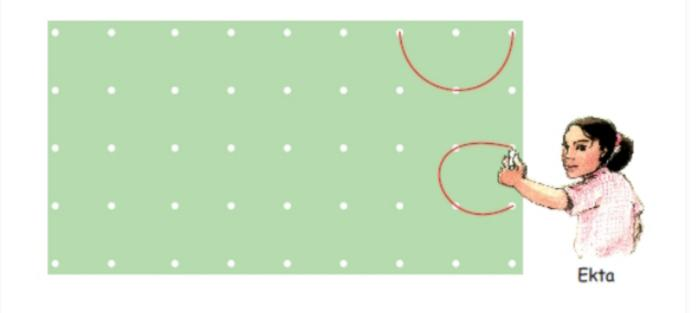
Raima keeps her stump in a sleeping

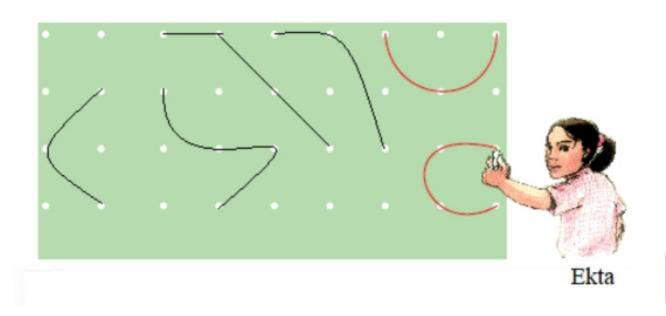
Match the picture of each child with the correct line.





Draw more curved lines by joining the dots.





Fun with Lines

Jigyasa has a clock. She can read the time written in numbers and also the day of the week. The numbers and letters are made with straight lines. Jigyasa made more numbers and letters with used matchsticks.



Question: 3

Is there any number or letter that you cannot make with matchsticks?

Answer:

No

What about writing letters using straight lines? Which ones are easy?

Answer:

Some letters are very easy to write with matchsticks. The letters A, E, F, H, I, T, V, K, and W are easy to write with matchsticks.

Dancing Lines

Remya saw a traffic policeman giving directions to vehicles.



Does a traffic policeman sometimes make curved lines?

Answer:

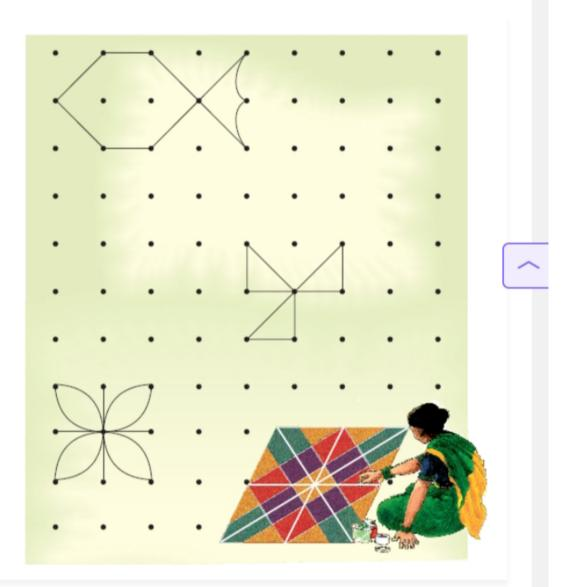
Yes, traffic policemen sometimes make curved lines.

Design with Dots

Question: 6

Join the dots with curved or straight lines.

Make your own designs.





Class: 2nd Subject: Computer

Answer key of Lesson no: 6 (Fun With Paint)

A) Tick the correct option:

1) Drawing 2) Pencil 3) Fill with color 4) Text 5) Polygon

B) Write True or False:

1) True 2) False 3) False 4) True

C) Answer the following questions:

Q1) Ans: Brushes tool is used for Freehand drawing.

Q2) Ans: The color picker tool is used to pick a color from an existing object.

Q3) Ans: The Ribbon is the strip above the drawing area.

Q4) Ans: Step 1: Click on home tab

Step 2: Select a callout shape from shapes group.

Step 3: Click and drag the mouse in the drawing area to draw a callout.

Q5) Ans: Click on one of the colours with the left mouse button to change the background color , Click on the color with the right mouse button.

End of the Lesson